









In the version



TON 12 16 Wood length





Double pump to speed up the working process for an improved power output



Height and length adjustment of the drawbar



Ball hook with release handle



Brass pads for more effective an long-lasting sliding






PROFESSIONAL LOG SPLITTER EASY TO MOVE IDEAL FOR RENTALS AND DISCOMFORT AREAS

Delta Msc is the professional wood splitter available in 12 and 16 TON versions of power capable of breaking logs of wood up to 1 meter in length. One of the main advantages is that you can move it to the workplace or directly into the woods, re-

maining independent of electricity and boring cables thanks to the internal combustion engine.

Being designed for transport, the
Delta Msc can be placed in a
horizontal position with the piston retracted. This causes the
structure to have a more aerodynamic and less bulky shape
during the journey. In addition,
to prevent brushwood or sticks
that are along the road from
damaging the splitter, a protective
grille has been set up in the front.

Technical features



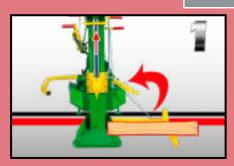


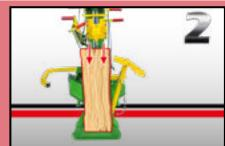




STANDARD WITH THE LOGSPLITTER:

New loader of wood logs with "Stop System"









Model	Power	Dimension	Oil	Wood length	Descent speed	Complete cycle	Supply	Weight
					1		do	
	(ton)	LxBxH - (mm)	(It)	(mm)	(sec)	(sec)		(Kg)
Delta 12 MSC	12	1200x2600x1500	24	100			Engine	350
Delta 12 MSC-S	12	1200x2800x1500	24	100			Engine	365
Delta 16 MSC	16	1200x2600x1500	?	100			Engine	395
Delta 16 MSC-S	16	1200x2800x1500	?	100			Engine	415

Qrcode of the product



Rosselli Snc Via Boccaccio, 2 42024 Castelnovo di Sotto (RE) - ITALY www.rossellisnc.com info@rossellisnc.com TEL +39(0)522682184









